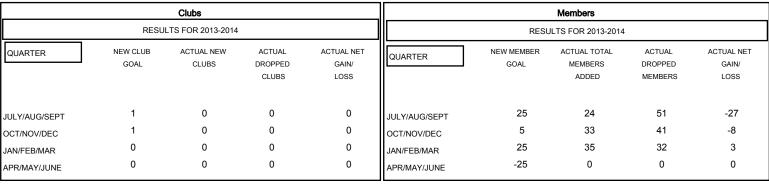


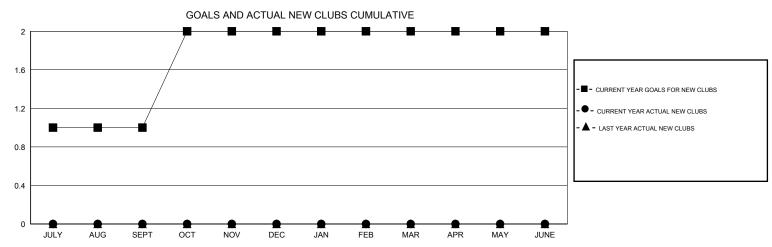
MONTHLY MEMBERSHIP PROGRESS REPORT

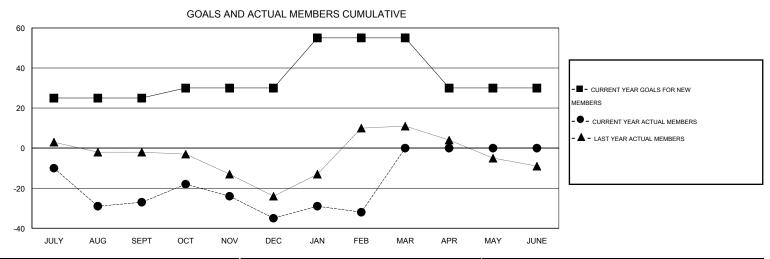
District 27 E1

Results as of: 2/28/2014

GMT: Gary Fry LOCATION WISCONSIN GMT CA 1







DROPPED CLUBS: 0		27 CLUBS OF 48 ADDED 1 OR MORE NEW MEMBERS	GENDER DISTRIBUTION MALE 1,282 (76.22%)		
DROPPED MEMBERS			FEMALE	400 (23.78%)	
DECEASED CLUB CANCELLED OTHER	9 0 115	CLICK HERE FOR HEALTH ASSESSMENT DATA	FAMILY UNIT MEMBERS HEAD OF HOUSEHOLD		391 193
TOTAL	124		NON-HEAD OF HOUSEHOL	D	198